SET Kartell • LAUFEN

Washbasin bowl 81233.2



TECHNICAL DATA	
Order no.	81233.2
Certified to	EN 31
Dimensions	750 x 350 mm
Inside dimensions	
of the basin	585 x 330 mm
Basin capacity	13.3 litre (basin without overflow)
Specification	with special hidden drain
	Charge 111 - 1 centre tap hole, without overflow
Special specification	Charge 112 - without tap holes, without overflow
	Charge 158 – 3 tap holes, without overflow
Weight	14,0 kg
Mounting acc. incl.	Valve pre-assembled
	Charge 111, 112, 158 - valve without overflow
	always open, order no. 89830.1
Mounting acc. incl.	Template, order no. 89833.2
	Fastening kit, order no. 89496.1
Mounting acc. excl.	Siphon DN 32 chrome, order no. 89394.7
Otherwise	Use enclosed template for cutting.
Colours	see colour table

SPECIFICATION TEXT

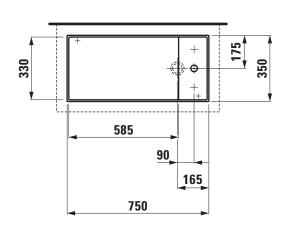
Washbasin bowl Kartell • LAUFEN, SaphirKeramik

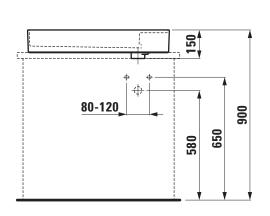
EN 31

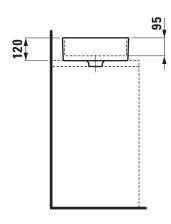
dimensions 750 x 350 mm

1 centre tap hole, without overflow, valve without overflow always open Special feature: with special hidden drain, valve pre-assembled Further options / accessories: Surface refinement LCC (only white), without tap holes and overflow, 3 tap holes without overflow, bathtubs, shower trays, furniture, accessories Order no. 81233.2

TECHNICAL DRAWINGS / S 1 : 20







LAUFEN